

CertainTeed products are designed to work together and complement each other in color and style to give your home a beautiful finished look.



POLYMER SHAKES & SHINGLES



OFING AND VENTILATION



FENCE



SULATED SIDING



PVC EXTERIOR TRIM & BEADBOARD



DECKING AND RAILING



VINYL SIDING



VINYL CARPENTRY\* TRIM



HOUSEWRAP



**Professional:** facebook.com/CertainTeedFreedomofChoice **Consumer:** facebook.com/CertainTeedLivingSpaces



youtube.com/CertainTeedCorp youtube.com/CTLivingSpaces



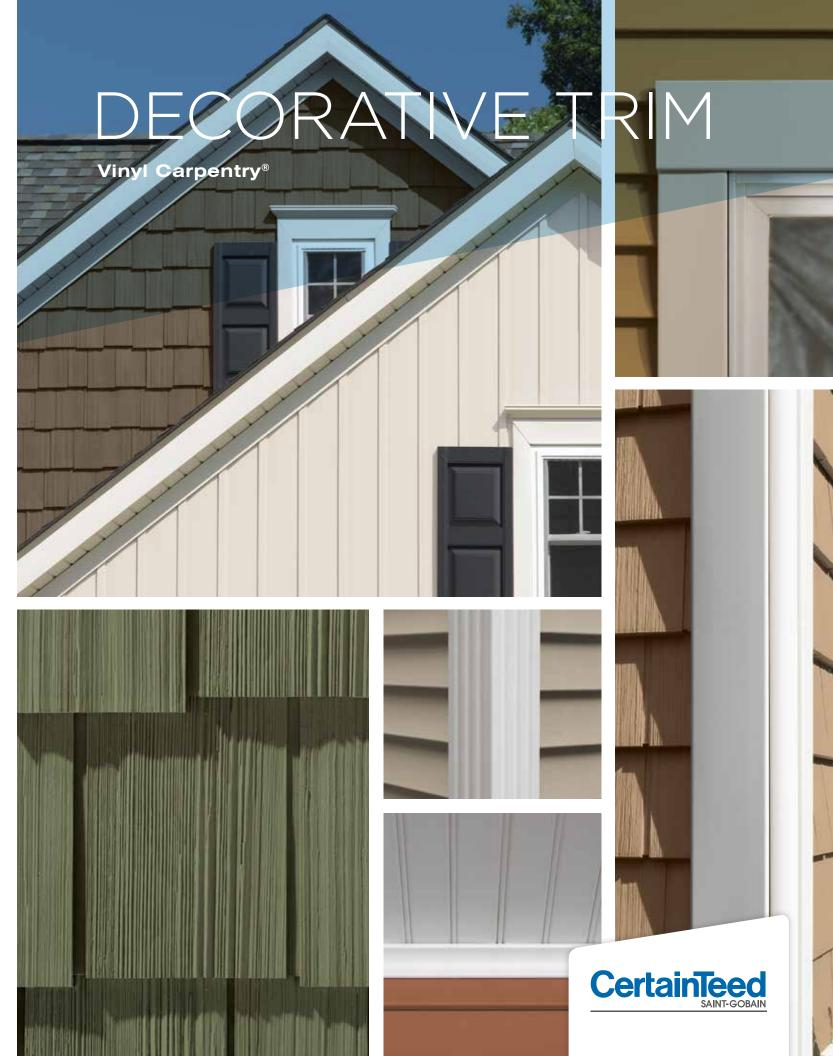
## **CertainTeed Corporation**

20 Moores Road Malvern, PA 19355 www.certainteed.com

## ASK ABOUT ALL OF OUR OTHER CERTAINTEED' PRODUCTS AND SYSTEMS:

ROOFING • SIDING • TRIM • DECKING • RAILING • FENCE GYPSUM • CEILINGS • INSULATION

Professional: 800-233-8990 Consumer: 800-782-8777







CertainTeed has the most complete siding accessory line in the industry. Virtually every installation challenge imaginable can be addressed with CertainTeed's extensive assortment.

Using the proper accessories can make for an ease of installation, but that's not all. Choosing the proper accessories can guarantee optimum performance, design flexibility and aesthetic enhancement. For detailed installation information, please refer to the CertainTeed Vinyl Siding Installation Guide (CTS205).

3-1/2" Snap-On

3-1/2"

5" Lineal

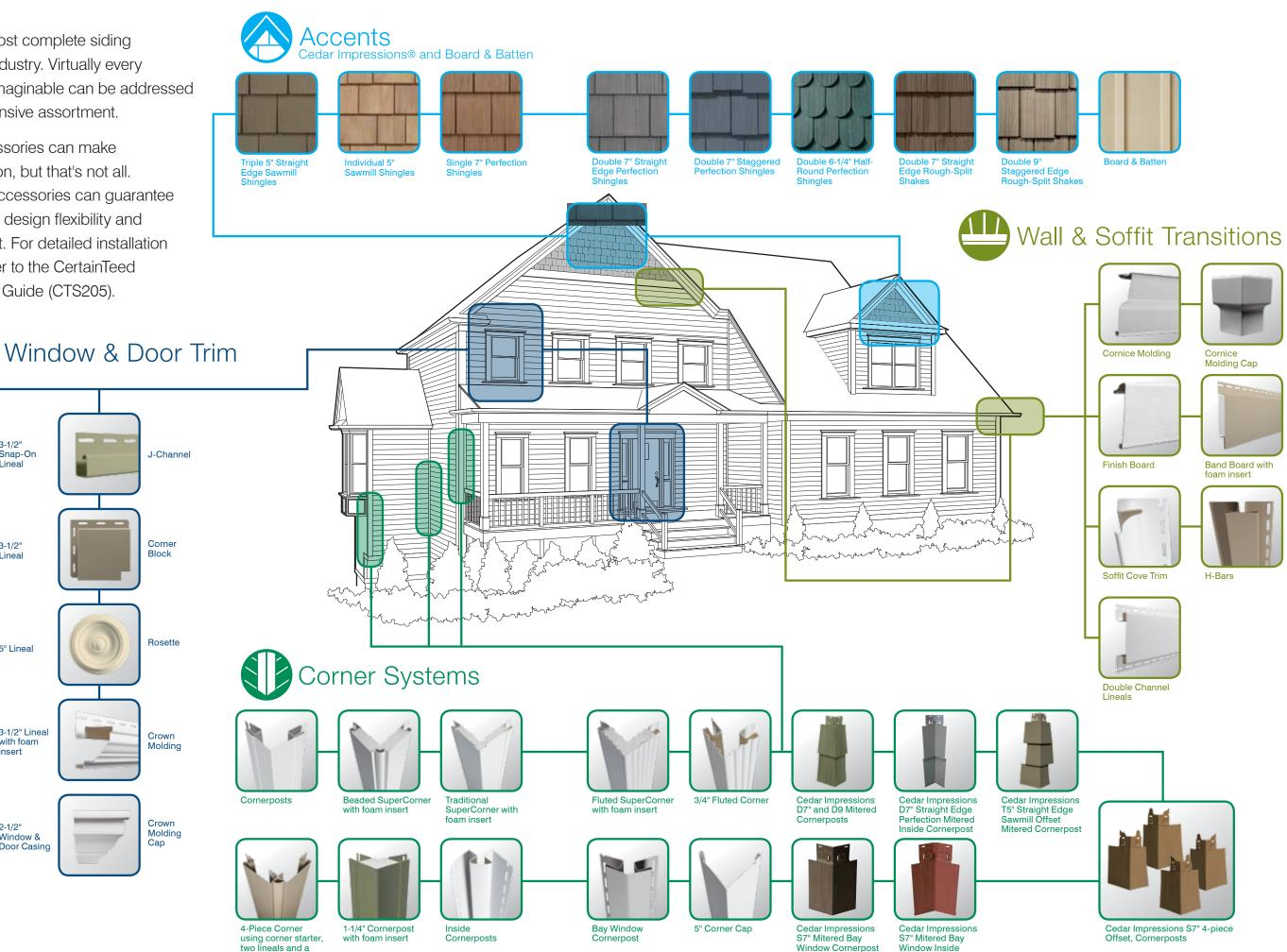
3-1/2" Lineal

with foam

2-1/2"

Window & **Door Casing** 

quarter-round insert





## Window & Door Trim......8

Corner Block & Rosette

Crown Molding

J-Channels

Lineals

Snap-On Lineal



# Corner Systems ......14

4-Piece Corner Systems

Bay Window Cornerpost

Corner Cap


Inside Cornerposts

Insulated Cornerposts

Mitered Cornerposts

Outside Cornerposts

SuperCorners™



## Accents......24

Board & Batten

Cedar Impressions®



## Wall & Soffit Transitions....30

Band Board

Cornice Molding

Double Channel Lineals

Finish Board

H-Bars

Lineals

Soffit Cove Trim




Color	CI	hart					 	 	 36
Findin	g	Your	. (	0	lo	r	 	 	 38


Selector Tools ......39

Trim and Color

CertainTeed has created a variety of user-friendly visualization tools to help you get a better idea of how well different colors and styles work together.

# Window & Door Trim











CertainTeed window and door trim puts out the welcome mat to create a lasting first impression. Lineal trim adds a wider face profile that can help unify and accent a home's exterior, adding a design element that can be both subtle and distinctive. For even more personality and charm, add crown molding, with or without a corner block & rosette above the door or window. It's a look you'll appreciate every time you cross the threshold into your beautiful home.

From window and door casing to lineals, CertainTeed offers a complete selection of virtually maintenance-free Vinyl Carpentry® to define your home.

## Fast facts:

Greeks and Romans,



Simple 3/4" pocket J-channel surround.



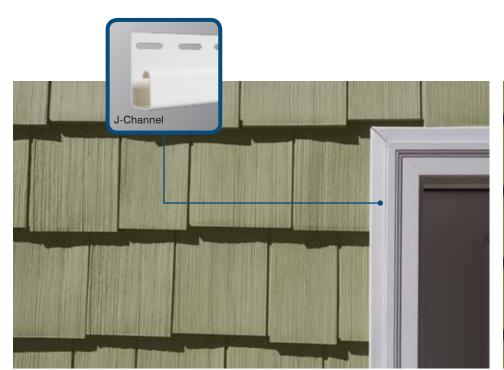
**More Definition** Crown molding and crown molding end caps with 3-1/2" lineal header and 3-1/2" lineal

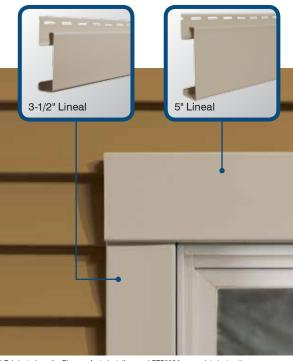
surrounds.



Classic **Enhancement** 

Crown molding and crown molding end caps with 5" lineal header, 5" header end caps\* and 3-1/2" lineal surrounds.





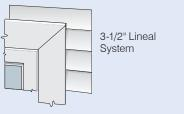
\* Fabricated on site. Please refer to install manual CTS205 for complete instructions.

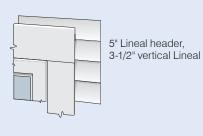


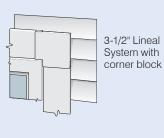


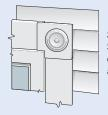
Using combinations of lineals or adding a corner block offers that little touch to add personality on any home.











3-1/2" Lineal System with corner block and rosette

For the latest information of Decorative Trim go to www.certainteed.com/trim/products

# Select Your Products

## 3-1/2" Snap-On Lineal

Lineals snap onto 1" face J-Channel; eliminates nailing and rain tabs.



## **Product Code: 54709**

Finish: Matte Length: 12' 6" Pieces/Ctn: 24 Lin Ft/Ctn: 300 Cartons/Pallet: 42 lbs/Ctn: ≤ 55 Colors Available:



## 3-1/2" Lineal with foam insert

For use with CedarBoards™ siding and Cedar Impressions® D9 shakes, D7 Straight Edge Shakes and Northwoods.



## **Product Code: 54707**

Finish: Matte Length: 20' Pieces/Ctn: 10 Lin Ft/Ctn: 200 Cartons/Pallet: 23 lbs/Ctn: ≤ 63Colors Available:

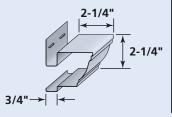






## **Crown Molding**

Used in conjunction with 5" or 3-1/2" lineals and 3/4" J-channel to create a custom molded window or door header.



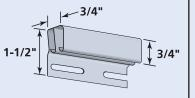
## **Product Code: 55804**

Finish: Matte Length: 10' Pieces/Ctn: 10 Lin Ft/Ctn: 100 Cartons/Pallet: 12 lbs/Ctn: ≤ 35 Colors Available:




## **Dual Undersill Trim**

Secures trimmed siding panels under windows and eaves regardless of the profile or where in the panel face the panel has been trimmed.



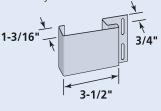
## **Product Code: 56916**

Finish: Matte Length: 12' 6" Pieces/Ctn: 12 Lin Ft/Ctn: 150 Cartons/Pallet: 84 lbs/Ctn: ≤ 22Colors Available:



## 3-1/2" Lineal

For use with a new construction and remodeling window and door starter around windows and doors as a casing. The 3/4" channel receives siding panels. Can also be used to create a corner system.



## **Product Code: 54706**

Finish: Matte Length: 20' Pieces/Ctn: 10 Lin Ft/Ctn: 200 Cartons/Pallet: 30 lbs/Ctn:  $\leq$  51 Colors Available:





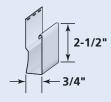






## 2-1/2" Window & Door Casing

A wide face J-channel with accentuates windows and doors. Designed to accommodate new construction window flanges and fit snugly against window and door frames.



3-1/2" Corner Block Channel

Fits at window corners and

3/4" channel

receives 3-1/2" lineals.

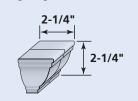
## **Product Code: 55813**

Finish: Matte Length: 12' 6" Pieces/Ctn: 20 Lin Ft/Ctn: 250 Cartons/Pallet: 24 lbs/Ctn: ≤ 52 Colors Available:



## **Crown Molding Cap**

Seals the ends of a crown molding length.



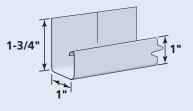
## **Product Code: 55805**

Finish: Matte Pairs/Ctn: 10 Cartons/Pallet: 60 lbs/Ctn:  $\leq$  2 Colors Available:

S CW

## 3/4" Flexible J-Channel

Specialized 3/4" siding receiving trim; particularly useful around curved windows and ventilation treatments.



## **Product Code: 50309** Finish: Matte

Length: 12' 6" Channel: 3/4" Pieces/Ctn: 10 Lin Ft/Ctn: 125 Cartons/Pallet: 50 lbs/Ctn: ≤ 20 Colors Available:

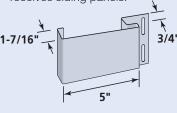




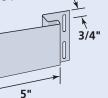


## 5" Lineal

Two lineals create a corner system when installed with a Corner Starter and a corner insert. Can also be used with a window starter strip as a window/ door casing. The 3/4" channel receives siding panels.



Finish: Matte Lenath: 20' Pieces/Ctn: 10 Lin Ft/Ctn: 200 Cartons/Pallet: 15 lbs/Ctn: ≤ 64 Colors Available:



## **Product Code: 54712**











Snaps onto corner block for decorative window treatment.

3-9/16

Rosette

Finish: Matte Pieces/Ctn: 20 Cartons/Pallet: 60 lbs/Ctn: ≤ 4 Colors Available:

**Product Code: 55802** 





**Product Code: 55803** 

Finish: Matte Pieces/Ctn: 20

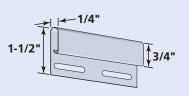
Cartons/Pallet: 60 lbs/Ctn:  $\leq$  1 Colors Available:





## **Undersill Trim**

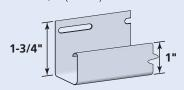
Helps secure trimmed siding panels under windows and eaves. 1/4" (56904), 3/8" for Cedar Impressions (56917).



Finish: Matte Length: 12' 6" Colors Available: see page 36

## J-Channel

Universal siding and soffit receiving channel for use around utility openings, under eaves, etc. Available in 3/8" (50306), 1/2" (50305), 5/8" (50310), 3/4" (50303), 1" (50302) and 1-1/4" (50301) widths.




Finish: Matte Length: 12' 6" Pieces/Ctn: 40-48 (depending on size) Colors Available: see page 36



# Corner Systems











Take your home from ordinary to extraordinary. Don't settle for traditional narrow corner trim with no depth. Go for something distinctive and beautifully unique. Blend traditional lap siding seamlessly around every bend with Vinyl Carpentry® Corner Systems or Cedar Impressions® Shakes and Shingles with inside and outside mitered corners. Use a 4-piece corner system to add a contrasting or coordinating color. Create elegance with an edge by adding corner systems and treatments that frame your home with distinction.

linear feet of corner posts.

Fast fact:

From outside corners to inside corners, from subtle to bold, CertainTeed provides the options to define the corners of any house.




Simple Traditional Cornerpost with matching siding color for less definition.

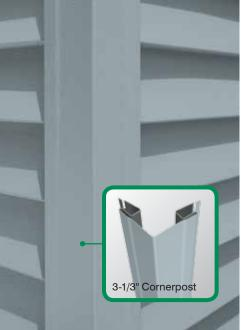



**More Definition** Traditional SuperCorner™ with foam insert creates more definition with a wide 6" face.

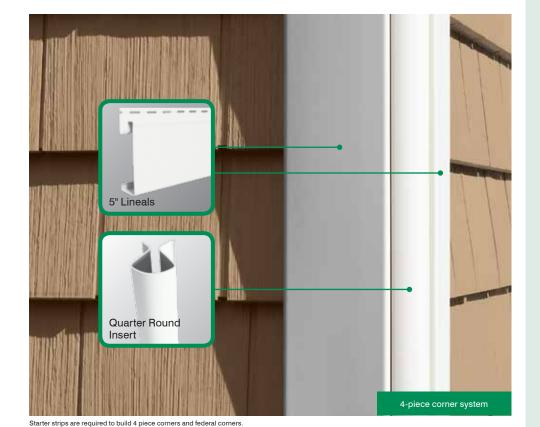


4-piece corner in colonial white. Quarter round insert allows you to add contrasting color.









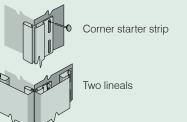
**Classic Enhancement** 

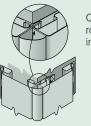


Starter strips are required to build 4 piece corners and federal corners.

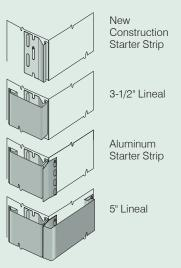
In addition to the traditional one-piece corners, lineals can be combined to create inside and outside corners.

## **4-Piece Corner System**

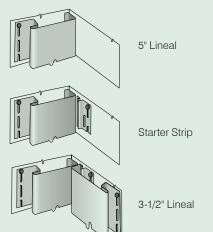




## **Federal Corner**



## **Inside Federal Corner**

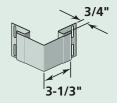


# Select Your Products

## Cornerpost

**Fluted Corner** 

Standard corner receives siding panels. Available with 3/4" receiving channels (51401 / 51402 / 51458 / 51404) and 1" receiving channel with 3-1/2" flat face (51409).



Colors Available: see page 36

## **Inside Cornerpost**

Used where siding meets inside corners; provides a finished look. 3/4" channel (51436), 1-1/4" channel (51446).

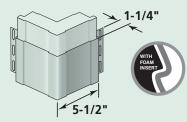


Finish: Matte Length: 10' see page 36

# Colors Available:

## 1-1/4" Traditional SuperCorner™ with foam insert

Can be used with CedarBoards siding and Cedar Impressions D9 Shakes, D7 Straight Edge Shakes and Northwoods.



## **Product Code: 51447**

Finish: Matte Length: 20' Pieces/Ctn: 6 Lin Ft/Ctn: 120 Cartons/Pallet: 8 lbs/Ctn: ≤ 80 Colors Available:

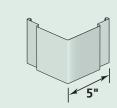






# 5" Corner Cap

Decorative Corner Cap that fastens to J-Channel



## **Product Code: 51440**

Finish: Matte Length: 10' Pieces/Ctn: 5 Lin Ft/Ctn: 50 Cartons/Pallet: 20 lbs/Ctn: ≤ 24 Colors Available:



LM HC CW

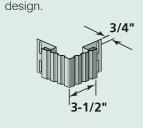
Finish: Matte







Standard corner with fluted



Finish: Matte Length: 10' Face: 3-1/2" Pieces/Ctn: 10 Lin Ft/Ctn: 100 Cartons/Pallet: 12 lbs/Ctn: ≤ 48

Colors Available:

**Product Code: 51423** 

CW

Beaded SuperCorner™ with foam insert

Wide decorative beaded corner treatment with foam backing.

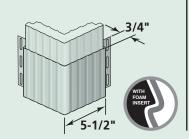


**Product Code: 51416** 

Finish: Matte Length: 20' Pieces/Ctn: 6 Lin Ft/Ctn: 120 Cartons/Pallet: 8 lbs/Ctn: ≤ 95 Colors Available:

## Fluted SuperCorner™ with foam insert

Fluted corner with foam backing.

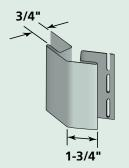


## **Product Code: 51424**

Finish: Matte Length: 20' Pieces/Ctn: 6 Lin Ft/Ctn: 120 Cartons/Pallet: 10 lbs/Ctn: ≤ 81 Colors Available:

## **Bay Window Cornerpost**

Adapts to odd angles of bay windows.

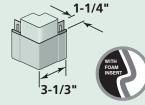


Length: 10' Face: 1-3/4" Pieces/Ctn: 10 Lin Ft/Ctn: 100 Cartons/Pallet: 21 lbs/Ctn: ≤ 32Colors Available:



## 1-1/4" Cornerpost - 10' Woodgrain with foam insert

For use with CedarBoards™ siding and Cedar Impressions® D9 shakes, D7 Straight Edge Shakes and Northwoods.



# **Product Code: 51412**

Finish: Woodgrain Length: 10' Face: 3-1/3" Pieces/Ctn: 10 Lin Ft/Ctn: 100 Cartons/Pallet: 12  $lbs/Ctn: \leq 42$ 



## Traditional SuperCorner™ with foam insert

Wide decorative traditional corner treatment with a foam backing.



## **Product Code: 51420**

Finish: Matte Length: 20' Pieces/Ctn: 6 Lin Ft/Ctn: 120 Cartons/Pallet: 9 lbs/Ctn: ≤ 77 Colors Available:



## **Quarter Round Insert**

Installed with a universal corner starter and lineals as a decorative corner treatment for use with a 4-piece corner system.



## **Product Code: 51438**

Finish: Matte Length: 20' Pieces/Ctn: 10 Lin Ft/Ctn: 200 Cartons/Pallet: 48 lbs/Ctn: ≤ 30 Colors Available:









# Explore Your Cedar Impressions® Options


CertainTeed provides Vinyl Carpentry® corners, or specially designed Mitered Inside and Mitered Outside cornerposts for Cedar Impressions siding.










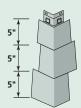




# Select Your Cedar Impressions® Products


## T5" Straight Edge Sawmill **Offset Mitered Cornerpost**

For use with Cedar Impressions T5" Straight Edge Sawmill Shingles



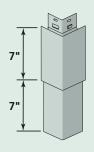
## **Product Code: 51406**

Finish: Sawmill Pieces/Ctn: 32 Lin Ft/Ctn: 40' Cartons/Pallet: 12 lbs/Ctn:  $\leq$  17 Colors Available:




## **D7**" Staggered Perfection **Mitered Cornerpost**

For use with Cedar Impressions D7" Staggered Perfection Shingles

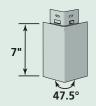


## **Product Code: 51451**

Finish: Cedar Grain Length: 14" Pieces/Ctn: 20 Lin Ft/Ctn: 23' 3" Cartons/Pallet: 32 lbs/Ctn: ≤ 14



For use with Cedar Impressions D7" Straight Edge Perfection Shingle angles of bay windows




**S7" Mitered Bay Window** 

**Outside Cornerpost** 

## **Product Code: 51454**

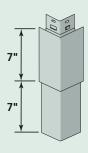
Finish: Cedar Grain Length: 7" Pieces/Ctn: 20 Lin Ft/Ctn: 11' 8" Cartons/Pallet: 75

lbs/Ctn: ≤ 6 Colors Available:




## **D7" Straight Edge Perfection Mitered Cornerpost**

For use with Cedar Impressions D7" Straight Edge Perfection Shingles



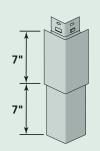
## **Product Code: 51448**

Finish: Cedar Grain Length: 14" Pieces/Ctn: 20 Lin Ft/Ctn: 23' 3" Cartons/Pallet: 32 lbs/Ctn: ≤ 14




## D7" Straight Edge Rough-**Split Mitered Cornerpost**

For use with Cedar Impressions D7" Straight Edge Rough-Split Shakes



## **Product Code: 51450**

Finish: Cedar Shake Length: 14" Pieces/Ctn: 20 Lin Ft/Ctn: 23' 4" Cartons/Pallet: 24  $lbs/Ctn: \leq 17$ 



## S7" Mitered Bay Window Inside Cornerpost


For use with Cedar Impressions D7" Straight Edge Perfection Shingle angles of bay windows



## **Product Code: 51455**

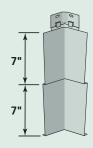
Finish: Cedar Grain Length: 7" Pieces/Ctn: 20 Lin Ft/Ctn: 11' 8" Cartons/Pallet: 75 lbs/Ctn: ≤ 5

Colors Available:




## **D7" Straight Edge Perfection Mitered Inside Cornerpost**

For use with Cedar Impressions D7" Straight Edge Perfection Shingles



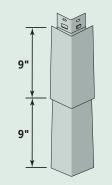
## **Product Code: 51453**

Finish: Cedar Grain Length: 14" Pieces/Ctn: 20 Lin Ft/Ctn: 23' 3" Cartons/Pallet: 32 lbs/Ctn: ≤ 10




## D9" Staggered Rough-Split **Mitered Cornerpost**

For use with Cedar Impressions D9" Staggered Rough-Split Shakes



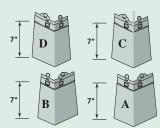
## **Product Code: 51432**

Finish: Cedar Shake Length: 18-1/2" Pieces/Ctn: 20 Lin Ft/Ctn: 31 Cartons/Pallet: 18 lbs/Ctn: ≤ 21




## S7" 4-piece Offset, Outside **Corner Posts**

For use with Cedar Impressions S7" Straight Edge Perfection Shingles



## **Product Code: 51459**

Finish: Cedar Grain Length: 4 pieces - 7" ea. Pieces/Ctn: 40 Lin Ft/Ctn: 23' 4" Cartons/Pallet: 24 lbs/Ctn: ≤ 15 Colors Available:






# Accents











When it comes to adding a personal touch to your home's exterior, accents bring out the best in any style of house. Grab attention with subtle or exciting color combinations. Add charm with Board & Batten. Or create a custom-crafted wood look with beautifully textured, Cedar Impressions® shingles and shakes. CertainTeed makes it easy to create a masterpiece you'll enjoy for years to come.

CertainTeed's complete selection of exterior product options is tailor-made to take advantage of the exciting mix-and-match trend: combining various materials, textures, styles and colors to create truly unique exterior designs.


With multiple profiles of Cedar Impressions®, Board & Batten and Vertical Siding to choose from, the possible ways to accent your home are endless.

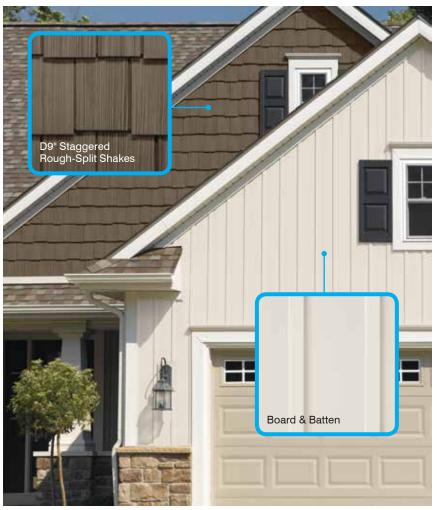
## Fast fact:


Are shingles and shakes the same thing?

Usually, a shingle is sawn on both sides and is thinner at the butt than a shake. A shake is typically split on one or both sides. Shakes are generally thicker with more aggressive, rougher texture that is far less precise than that of a shingle.





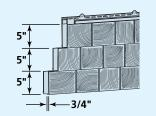












Individual 5" Sawmill Shingles


Cedar Impressions®

**Perfection Shingles** 

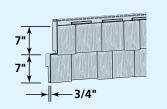
Double 7" Straight Edge

## **Product Code: 30106**

Finish: Sawmill Length: 60" Thickness: .100" Exposure: 15" Projection: 3/4" Panels/Ctn: 8 Squares/Ctn: .50 Cartons/Pallet: 20 lbs/Ctn: ≤ 43




## Cedar Impressions® Double 7" Staggered **Perfection Shingles**

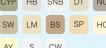


## **Product Code: 30143**

Finish: Cedar Grain Length: 48" Thickness: .100" Exposure: 14" Projection: 3/4" Panels/Ctn: 11







# **Product Code: 30105**

Finish: Sawmill Length: 7 Sizes: 4", 4.25", 4.5", 5", 5.75", 6.75", 8"

Thickness: .090" Exposure: 5"

Projection: Shingle is 1/2", installs

in 1" accessory Panels/Ctn: 128 Squares/Ctn: .25 Cartons/Pallet: 32 lbs/Ctn: ≤ 33 Colors Available:

**Product Code: 30138** 

Finish: Cedar Grain

Length: 48"

Thickness: .100"

Exposure: 14"

Projection: 3/4"

Panels/Ctn: 11

 $lbs/Ctn: \leq 42$ 

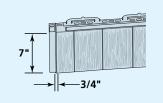
Squares/Ctn: .50

Cartons/Pallet: 16

Colors Available:

SP HC AY S CW

## Cedar Impressions® Single 7" Straight Edge **Perfection Shingles**



Cedar Impressions®

**Rough-Split Shakes** 

Double 7" Straight Edge

## **Product Code: 30137**

Finish: Cedar Grain Length: 73.5" Thickness: .090" Exposure: 7" Projection: 3/4" Panels/Ctn: 14 Squares/Ctn: .50 Cartons/Pallet: 32 lbs/Ctn: ≤ 43 Colors Available:

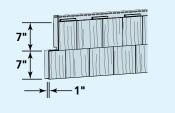






## **Product Code: 30141**


Finish: Cedar Shake Length: 57"



Thickness: .125" Exposure: 14" Projection: 1" Panels/Ctn: 9 Squares/Ctn: .50 Cartons/Pallet: 16  $lbs/Ctn: \leq 47$ Colors Available:

SW LM BS

AY S CW




## Cedar Impressions®

Double 9" Staggered Rough-Split Shakes

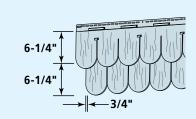


## **Product Code: 30136**

Finish: Cedar Shake Length: 57" Thickness: .125" Exposure: 18" Projection: 1" Panels/Ctn: 7 Squares/Ctn: .50 Cartons/Pallet: 16 lbs/Ctn: ≤ 50



## Cedar Impressions® Double 6-1/4" Half-Round Shingles

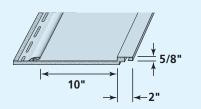


# **Product Code: 30128**

Finish: Cedar Grain Length: 32" Thickness: .100" Exposure: 12-1/2" Projection: 3/4" Panels/Ctn: 12 Squares/Ctn: .333 Cartons/Pallet: 16 lbs/Ctn: ≤ 27




## Single 12" Insulated Vertical Board & Batten - 10'

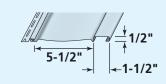


## **Product Code: 58153**

Finish: Rough Cedar Length: 10' Thickness: .052" Exposure: 12" Projection: 1- 1/4" complete assembly Panels/Ctn: 10 Squares/Ctn: 1 Cartons/Pallet: 9 lbs/Ctn: ≤ 59 Colors Available:




## Single 7" Vertical Board & Batten - 10'



# **Product Code: 34136**

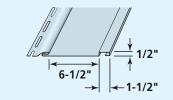
Finish: Rough Cedar Length: 10' Thickness: .052" Exposure: 7" Projection: 1/2" Panels/Ctn: 34 Squares/Ctn: 2 Cartons/Pallet: 12 lbs/Ctn: ≤ 112





# S CW

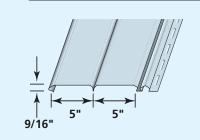
## **Product Code:** Single 8" Vertical 34137 (12' 6") Board & Batten - 10' / 12' 6" 34138 (10')



Finish: Rough Cedar Lenath: 12' 6", 10' Thickness: .048" Exposure: 8" Projection: 1/2" Squares/Ctn: 1 Colors Available:



## Chamfer Board™ Double 5" Solid Vertical



## **Product Code:** 32100

Finish: Brushed Length: 12' Thickness: .044" Exposure: 10" Projection: 9/16" Panels/Ctn: 20 Squares/Ctn: 2 Cartons/Pallet: 14 lbs/Ctn: ≤ 77 Colors Available: SG CYP NC SW

LM HC CW





# Wall & Soffit Transitions

# Wall & Soffit Transitions










Attractive transitions between styles, architectural elements and colors are the best way to ensure a uniform design on any home.

CertainTeed offers a wide variety of wall and soffit transition options for you to create beautiful transitions, while providing protection from damaging moisture.

Trim provides a beautiful transition between two styles of siding. On long expanses of board & batten or soffit, a trim piece offers a way to add a signature outline or focal point. Also, consider a trim piece to transition from the wall up to the soffit.









## Fast fact:

Band [Belly] Board

Typically 5"– 6" reveal, can be used as a starter course for siding, a frieze board, a bold line separating levels of a house, or a transition piece in installations where siding alternates between horizontal, vertical and/or specialty profiles.

(Source: Vinyl Siding Institute)

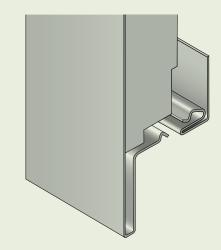




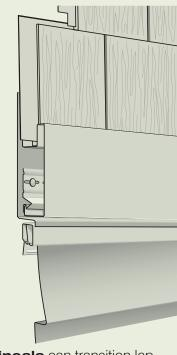
Band Board with



Create a transition using a band board with foam insert, or create your transition using a wide-faced lineal.



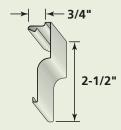
A **band board** makes an excellent wall transition.



**Lineals** can transition lap siding to Cedar Impressions.


## **Cornice Molding**

Held in place by the Deluxe F-Channel or L-Receiver, this accessory hides the installation of the topmost siding panels.



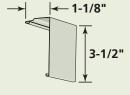
## **Product Code: 55817**

Finish: Matte Length: 12' 6" Pieces/Ctn: 10 Lin Ft/Ctn: 125 Cartons/Pallet: 64 lbs/Ctn: ≤ 16




## Finish Board

A 3-1/2" top molding piece with a 1-1/4" projection designed for use with CedarBoards Insulated Siding.



## **Product Code: 55815**

Finish: Rough Cedar Length: 12' 6" Pieces/Ctn: 10 Lin Ft/Ctn: 125 Cartons/Pallet: 49  $lbs/Ctn: \leq 19$ Colors Available:



Used to cap Cornice Molding over Mitered Cornerposts.

**Cornice Receiver** 

and Finish Board.

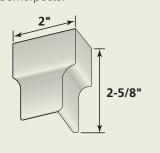
Installed under the eaves to

hold the Cornice Molding.

Also receives Band Board

**Cornice Molding** 

**Cornerpost Cap** 




## **Product Code: 55808**

CW

CW

Finish: Matte Pieces/Ctn: 20 Cartons/Pallet: 120 lbs/Ctn: ≤ 1



**Product Code: 55812** 

Finish: Matte

Length: 12' 6"

Pieces/Ctn: 24

Lin Ft/Ctn: 300

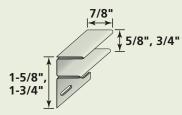
lbs/Ctn: ≤ 28

No Color

Cartons/Pallet: 35

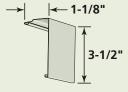
## F-Channel

Receives soffit panels and helps hold 8" vinyl fascia in place. Available in 3/4" (52506) and 5/8" (52502)



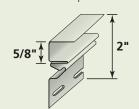
## Length: 12' 6" Pieces/Ctn: 24 Lin Ft/Ctn: 300 Cartons/Pallet: 35 Colors Available: see page 36

Finish: Matte



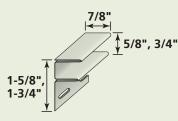
## **Deluxe F-Channel**

Installed under eaves to hold Cornice Molding in place. Also receives soffit panels.



## **Product Code: 52503**

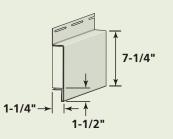
Finish: Matte Length: 12' 6" Channel: 5/8" Pieces/Ctn: 24 Lin Ft/Ctn: 300 Cartons/Pallet: 32 lbs/Ctn:  $\leq$  39 No Color



## **Band Board** with foam insert

A 7-1/4" wide insulated lineal that serves as a transition piece between two different styles of siding or other construction materials.

Note: Use the dual-undersill trim (56916) to accommodate the lap siding below.



**Soffit Cove Trim** 

A decorative soffit receiver.

3-1/2" Double Channel Lineal

Exposure matches 3-1/2" window and door


surround lineals.

1-3/16"→

3/4"→

## **Product Code: 55814** Finish: Rough Cedar

Length: 16' 8" Pieces/Ctn: 5 Lin Ft/Ctn: 82' 5" Cartons/Pallet: 16 lbs/Ctn: ≤ 33 Colors Available:





# HC CW

**Product Code: 52501** 

Finish: Matte

Length: 12' 6"

Channel: 1/2"

Pieces/Ctn: 24

Lin Ft/Ctn: 300

s CW

Cartons/Pallet: 24 lbs/Ctn: ≤ 49 Colors Available:

**Product Code: 54713** 

Finish: Matte

Pieces/Ctn: 10

Lin Ft/Ctn: 180

lbs/Ctn: ≤ 55

S CW

Cartons/Pallet: 30

Colors Available:

Length: 18'

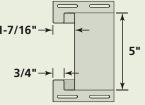
1/2" H-Bar

applications.

Joins soffit panels.

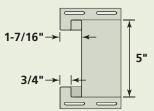
Particularly useful on

porch ceilings and hip roof

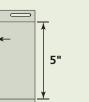


## 5" Double Channel Lineal

Exposure matches 5" window and door surround lineals.



## lbs/Ctn: ≤ 66



## **Product Code: 52504**

**Product Code: 54714** 

Finish: Matte

Pieces/Ctn: 10

Lin Ft/Ctn: 180

Cartons/Pallet: 15

Colors Available:

Length: 18'

Finish: Matte Length: 12' 6" Channel: 1/2" Pieces/Ctn: 10 Lin Ft/Ctn: 125 Cartons/Pallet: 39 lbs/Ctn: ≤ 29 Colors Available:







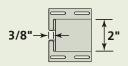






## 3/8" H-Bar

Joins soffit panels. Particularly useful on porch ceilings and hip roof applications.



## **Product Code: 52505** Finish: Matte

Channel: 3/8" Pieces/Ctn: 10 Lin Ft/Ctn: 125

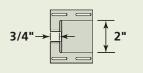
## Length: 12' 6"

Cartons/Pallet: 53

## lbs/Ctn: ≤ 28 Colors Available:

## 3/4" H-Bar

Joins soffit panels. Particularly useful on porch ceilings and hip roof applications.



## **Product Code: 52507** Finish: Matte

Length: 12' 6" Channel: 3/4" Pieces/Ctn: 10 Lin Ft/Ctn: 125 Cartons/Pallet: 42 lbs/Ctn: ≤ 32











# Select Your Color

Window & Door		(NBM) Natural Blend Medium		(DBM) Driftwood Blend Medium	(DBD) Driftwood Blend Dark	(CBL) Cedar Blend Light	(CBM) Cedar Blend Medium	(CBD) Cedar Blend Dark	(RBM) Rustic Blend Light (RBM) Rustic Blend Medium	(RBD) Rustic Blend Dark	(AB) Arbor Blend	(ART) Arctic Blend	(WB) Weathered Blend	(FB) Frontier Blend	(TB) Timber Blend	(CB) Canyon Blend	(MB) Meadow Blend	(GB) Glacier Blend	(AR) Autumn Red	(1C) Jerra Cotta	(SE) Sable Brown	(HS) Hearthstone	(SDE) Suede	(SPR) Spruce	(F) Forest	(IG) Ivy Green	(PB) Pacific Blue	(FS) Flagstone	(CAS) Castle Stone	(GG) Granite Gray	(SG) Sterling Gray	(BB) Bermuda Blue	(OB) Oxford Blue	(CVP) Cypress	(GT) Green Tea	(LIN) Linen	(SA) Silver Ash	(WS) Warm Sand	(ANB) Refririgiborie	(DT) Desert Tan	(NC) Natural Clay	(SW) Savannah Wicker	(LM) Light Maple	(BS) Buckskin	(SP) Sandpiper	(HC) Heritage Cream	(AY) Autumn Yellow	(S) Snow	(CW) Colonial White (GRY) Grav	(BEI) Beige	(CLY) Clay	(WHT) White	Musket Brown
3-1/2" Snap-On Lineal			Т			1	T	1	T	Т			T	$\overline{\top}$	1		T	T		T	T	T	1		П		1	1	T	1			T	T	Т		1	T	T	1					7	T	T	•   •	•	Т	F	F	
3-1/2" Lineal		#					1	1					1	1		1	1	1	1	1	1	1				•	•		ļ	•	•		•	•					•		•	Н	•			•	-	• (	$\rightarrow$	ļ	I	I	I
5" Lineal 3-1/2" Lineal	+	+				+	+		+	$\vdash$		$\dashv$	+	+	+	+	+	+	+	+	+	+	+		Н	+	+	+	+				+	+	+	Н	+	•	+	t	•	•		+	+	+	+	• •	+	+	H	Н	$\exists$
with foam insert		$\perp$				_							4	4	4	1	4	4	1	1	1	1			Щ	$\downarrow$	1		1	•	•		1	•	<u>'</u>			1	•	•	•	•	•	_	1	•	1		•	L	$\perp$	L	
2-1/2" Window & Door Casing																																																•	•				
3-1/2" Corner Block Channel													1	1		T	1	1		T	T					T			T					T						•	•				1	T	1	•	•		П	П	
Rosette	+	+			Н	+	$^{+}$	$\dagger$	+	$\vdash$	Н	$\dashv$	$\dagger$	+	$\dagger$	+	+	+	+	+	+	+	$\vdash$		H	+	+	+	+	$\vdash$	Н	Н		+	+	Н	+	$^{+}$	•	•	•	Н	_	+	+	+	$\dagger$	• (	+	+	H	H	-
Crown Molding	4	$\perp$				4							4	4	1	1	1	1	1	1	1	1			П	1	1	1	1					1	$\perp$		4		1					_	1	1	-	• (	$\rightarrow$	L	F	$\square$	$\Box$
Crown Molding Cap  1/4" Undersill Trim	+	+	t	$\vdash$	Н	+	+	+	+	$\vdash$	*	*	* :	*	*	* :	*	*	•	• •	•	•	•	•	•	•	• (	• •	•	•	•	•	•	•	•	•	•	• •	•	•	•	•	•	•	•	•	-	• •	$\rightarrow$	+	$\vdash$	H	$\dashv$
3/8" CI Undersill Trim	1	$\downarrow$	F	Г	П	1	#	1	1	L	П	$\Box$	1	1	1	1	1	-	•	• (	•		•	•	•	•	• (	• •	•	•	•	•	•	•	•	П	1	•	•	•	•	•	•	•	•	•	•	• (	1		F	Г	$\exists$
3/4" Flexible J-Channel Dual Undersill Trim	+	+	+	H	Н	+	+	+	+	+	Н	$\dashv$	+	+	+	+	+	+	+	+	+	+	•	H	$\dashv$	+	+	+	+	•	•	•	• •	•	•	•	•	• •	•	•	•	•	•	•	•	•	•	• (	•	•	•	•	$\dashv$
3/8" J-Channel	1	$\downarrow$	F		П	#	#	1	1	L	П	$\Box$	#	1	1	1	1	1	1	1	1	1	Ļ			_	#		1	Ļ	•				Ī				•	+-	•	•			-	•	-	• •	_	F	F	F	
1/2" J-Channel 3/4" J-Channel	+	+				+	+	+	+	$\vdash$	*	*	*	*	*	* :	*	$\rightarrow$	_	• (			-		_			• •	-	+	-			•	•		_	• •			•	•	•	_	-	$\rightarrow$	$\rightarrow$	• •	_	t	Н	Н	•
1" J-Channel	7	1				1	1	1		L		$\Box$	1			1	1						-	•				• •	-	•	-	П	•		-		7	•			-	•	•	•		-	-	• (	•	F	F	F	
1-1/4" J-Channel														* ·	*				•	- 11	4	•		•	•	-	•   '	•   •	'	•	•		• •	•	'				-	•	•	•	•	•		•	•		'		Н		
Corner Systems 3/4" Cornerpost 10'	•	7					_	_			•	•	•	•	•	•	•	•	•	•		•	•	•	•	•	• (	• •	•	•	•	•	• •		•	•	•	•	1	•	•	•	•	•	•	•		• (					
3/4" Cornerpost 12'		+				1	+				Ť			+	1		+	+			1		•	•						•	-	$\rightarrow$	•					•	-		•	•	•	•	_	•	-	•	_		H	Н	-
3/4" Cornerpost 20'	4	Ŧ	-		П	4	1	1	-			$\Box$	4	4	4	4	4	4	4	4	Ŧ	F	F		П	4	4	-	Ŧ	•	•	П	•	•	-	П	4	Ŧ	•	•	•	•	•	•	4	•	4	• (	1	F	F	P	$\exists$
3/4" Cornerpost matte finish (51404)																														•	•		• •	•	•		•	•	ľ	•	•	•	•			•		•	•				
1" Cornerpost Fluted Cornerpost	4	$\perp$				_	1	+	+	L			4	4	4	1	4	4	•	• (	•	•	•	•	•	•	• (	• •	,	•	•		•	•	-		4	•	•	•	•	•	•	•	•	•	•	• (	+	F	F	$\square$	$\Box$
1-1/4" Cornerpost †	+	+	+	H	Н	+	+	+	+	t	Н	$\dashv$	+	•	•	+	+	+	•	•	•	•	+	•	•	•	• (	• •	,	•	•	Н	• •	•	+	Н	+	+	•	•	•	•	•	•	+	•	•	-	$\rightarrow$	+	H	Н	$\dashv$
3/4" Inside Cornerpost	$\perp$	Ŧ				4	1	1	1	L	*	*	$\rightarrow$	$\rightarrow$	$\rightarrow$	* :	*	$\rightarrow$	_	_	•	_	+	•	_	_	_	• •	-	•	-	$\rightarrow$	• •	-	_	•	•	• •	-	-	•	•	$\rightarrow$	_	-	$\rightarrow$	-	• (	-	F	F	$\Box$	$\Box$
1-1/4" Inside Cornerpost  Beaded SuperCorner †	+	+	+		Н	+	+	+	+	H	H	$\dashv$	+	*	*	+	+	+	•	• •	•	•	+	•	•	•	• (	• •	+	•	•	Н	• •	•	+	Н	+	-	•	•	•	•	•	•	+	•	•	+	•	+	$\vdash$	Н	$\dashv$
Traditional SuperCorner†																														•	•			•	·				•	•	•	•	•			•		•	•				
1-1/4" Traditional SuperCorner †																														•	•			•					•	•	•	•	•			•		•	•				.
Fluted SuperCorner †	1	$\perp$	F		П	1	7	1	1	F	П	$\Box$	1	7	7	#	7	7	#	#	1	Ŧ		П	$\Box$	$\downarrow$	7	1	Ŧ		П	П	1	Ŧ	F	П	1	$\downarrow$	1		Ŀ		4	7	7	7	_	• •	•	F	F	$\sqsubset$	$\exists$
Quarter Round Insert 5" Corner Cap	+	+	+	H	Н	+	+	+	+	+	Н	$\dashv$	+	+	+	+	+	+	+	+	+	+	+	Н	$\dashv$	+	+	+	+	+	•	$\dashv$	+	+	+	Н	+	+	•	•	•	•	•	+	+	•	+	-	•	+	H	Н	Н
Bay Window Cornerpost			Γ		П		1							7	1	1	1	1	•	• •			•	•	•	•	• (	•		•	•	•	•			•	•	•		•	•	•	•	•	•	•	•	•	•	Γ	Г	Г	П
· .	•	• •	•	•	•	•	•	•	•	•	Н	$\dashv$	+	$\dagger$	$\dagger$	+	+	+	+	+	+	+	$\perp$	H	$\vdash \vdash$	+	$\dagger$	+	+	$^{+}$	Н	H	+	+	$^{+}$	Н	+	+	+	$\perp$	H	H	$\dashv$	+	+	+	+	+	+	+	$\vdash$	H	
T5" Straight Edge Sawmill Offset Mitered Cornerpost																			•	•	•	•	•	•	•	•	• •	•	,	•	•		•	•	,			•	•	•	•	•	•	•	•	•	•	•	•				
S7" 4-piece Perfection Offset, Cornerposts		•		•		1	•		•	İ									1		T	T					1		T					T					Ť									†			П	Г	_
D7" Straight Edge Perfection Cornerpost																			•	•	•	•	•	•	•	•	•	•	,	•	•	•	•	•	•			•	•	•	•	•	•	•	•	•	•	•	•		Γ	Г	
D7" Straight Edge Perfection Inside Cornerpost																			•	•	•	•	•	•	•	•	•	•		•	•	•	•	•	•			•	•	•	•	•	•	•	•	•	•	•	•				
D7" Staggered Perfection Cornerpost	1	T			П	1	T	T	T			1	T	1	1	T	T	T	•	•	•	•	•	•	•	•	•	•	·T	•	•		•	•		П	1	•	•	•	•	•	•	•	•	•	•	•	•				
D7" Straight Edge Rough Split Cornerpost																			•	•	•	•	•	•	•	•	• (	•		•	•		•	•				•	•	•	•	•	•	•	•	•	•	•	•		Γ	Г	
D9" Staggered Rough Split Cornerpost		I																	•	•	•	•	•	•	•	•	•	•		•	•		•	•				•	•	•	•	•	•	•	•	•	•	•	•				
S7" Bay Window Outside Cornerpost		I																	•	•	•	•	•	•	•	•	•	•		•	•	•	•	•	•			•	•	•	•	•	•	•	•	•	•	•	•				
S7" Bay Window Inside Cornerpost																			•	•	•	•	•	•	•	•	•	• •		•	•	•	•	•	•			•	•	•	•	•	•	•	•	•	•	•	•				

	(NBL) Natural Blend Light	(NBM) Natural Blend Medium	(NBD) Natural Blend Dark	(DBL) Driftwood Blend Light	(DBM) Driftwood Blend Medi	(DBD) Driftwood Blend Dark	(CBL) Cedar Blend Light	(CBM) Cedar Blend Medium	(CBD) Cedar Blend Dark	(RBL) Rustic Blend Light	(RBM) Rustic Blend Medium	(RBD) Rustic Blend Dark	(FB) Frontier Blend	(TB) Timber Blend	(AR) Autumn Red	(TC) Terra Cotta	(MC) Mountain Cedar	(SB) Sable Brown	(HS) Hearthstone	(SDE) Suede	(SPR) Spruce	(F) Forest	(IG) Ivy Green	(PB) Pacific Blue	(FS) Flagstone	(CG) Charcoal Gray	(CAS) Castle Stone	(GG) Granite Gray	(SG) Sterling Gray	(OB) Oxford Blue	(SEA) Seagrass	(CYP) Cypress	(GT) Green Tea	(HB) Herringbone	(SNB) Sandstone Beige	(DT) Desert Tan	(NC) Natural Clay	(SW) Savannah Wicker	(LM) Light Maple	(BS) Buckskin	(SP) Sandpiper	(HC) Heritage Cream	(AY) Autumn Yellow	(S) Snow	(CW) Colonial White	Musket Brown (NOC) No Color
Accents																																														
Triple 5" Straight Edge Sawmill Shingles															•	•	•	•	•	•	•	•	•	•	•	•	•	•	•		•	•		•	•	•	•	•	•	•	•	•	•	•	•	
Individual 5" Sawmill Shingles	•	•	•	•	•	•	•	•	•	•	•	•																																		
Single 7" Perfection Shingles		•			•			•			•							П												T									T	T	T					T
Double 7" Straight Edge Perfection Shingles															•	•	•	•	•	•	•	•	•	•	•	•		•	•	,	•	•	•	•	•	•	•	•	•	•	•	•	•	•	•	T
Double 7" Staggered Perfection Shingles															•	•	•	•	•	•	•	•	•	•	•	•		•	•	T	•	•		•	•	•	•	•	•	• (	•	•	•	•	•	T
Double 7" Straight Edge Rough-Split Shakes															•	•	•	•	•	•	•	•	•	•	•	•		•	•	T	•	•		•	•	•	•	•	•	• (	•	•	•	•	•	T
Double 9" Staggered Rough-Split Shakes															•	•	•	•	•	•	•	•	•	•	•	•		•	•	T	•	•		•	•	•	•	•	•	• (	•	•	•	•	•	T
Double 6-1/4" Half-Round Shingles															•	•	•	•	•	•	•	•	•	•	•	•		•	•	,	•	•	•	•	•	•	•	•	•	• (	•	•	•	•	•	1
Single 12" Vertical Insulated Board & Batten-10'															•													•	•	•	,	•			•	•	•	•	•	1		•		•	•	
Single 8" Vertical Board & Batten-12' 6"																		П										•	•			•		•	•	•	•	•	•	T	1	•		•	•	1
Single 8" Vertical Board & Batten-10'																		П								İ		•	•			•		•	•	•	•	•	•			•		•	•	T
Single 7" Vertical Board & Batten-10'															•	•	•	•	•		•	•		•	•	•		•	•			•		•	•	•	•	•	•			•		•	•	
Wall & Soffit Trans	sitio	on:	s																																											
Cornice Molding															•	•	•	•	•	•	•	•	•	•	•	•	•	•	• •		•	•	•	•	•	•	•	•	•		•	•	•	•	•	I
Cornice Molding Cornerpost Cap															•	•	•	•	•	•	•	•	•	•	•	•	•	•	•	•	•	•	•	•	•	•	•	•	•	•	•	•	•	•	•	
Cornice Receiver																																									$\prod$					•
Finish Board													•	•				Ш	Ш									•		•	•	•			•	•	•	•	•	•		•			•	
Deluxe F-Channel																													Ι																	•
3/4" F-Channel																												•	•			•		•	•	•	•	•	•			•		•	•	
5/8" F-Channel																		П							T		T		•	Γ	Ι	Γ		•	•	•	•	•	•			•		•	•	•
Band Board																			П								T	T	•							•	•	•	•	T		•			•	
Soffit Cove Trim																		П	П												Ι													•	•	
3-1/2" Double Channel Lineal																													T										$\top$				T	•	•	
5" Double Channel Lineal																		П																							T			•	•	
4/01111 D		_ !	_ !	_ !	!	_ !				_ '	_	_ '	_	_																										!	!		1	_ !	!	
1/2" H-Bar																		П	П				T					•	•	T	T	•		•	•	•	•	•	•	$\dagger$	7	•	+	•	•	T
3/8" H-Bar																		H					$\dashv$				$\dashv$	• (	•	+		•		•	•	•	•	•	•	$\mp$	1	•	$\rightarrow$	$\rightarrow$	•	Ŧ

★ signifies "solid color" reference

+With foam insert

# Look what you can achieve with color:



## **Find Your Perfect Color Mix**

Designers are using every conceivable color combination to create distinctive exterior designs with a modern sensibility. You can do the same thing with your home. The optimum color blend has the power to bring out the best features of your home. Whatever your color goal is, CertainTeed can help you reach it.



# **Explore the possibilities**



CertainTeed Color Tools

ColorView® offers users the ability to mix and match colors and styles on a wide variety of pre-populated home styles to get design ideas.

ColorView® DIY lets users who are short on time begin designing today – upload a picture of your home and in just a few minutes you can mix and match colors and styles on your own home.

ColorView<sup>®</sup> Pro gives users the opportunity to have a photo of their home professionally masked in just a few days for them to use in ColorView Online.

Visit the color tools page:

www.certainteed.com/colorview



## CurbAppeal™

Make product selection a breeze with CertainTeed's new CurbAppeal app for the iPad®. Review and select colors, styles, textures for all of our siding, decking, railing and fence products, or browse our gallery of homes for ideas that inspire.

## ColorCoach™

A simple web-based tool that acts as a virtual color swatch book. You can save different combinations, use them in ColorView and share them via social media for second opinions.



## Trim-It

CertainTeed's "Trim-It" tool allows you to create distinction with the wide offering of accent and decorative trim products from both the vinyl and composite product lines.

## What is Your Color Comfort?

Our user-friendly color tools are designed to help you every step of the way. This chart shows which tool will work best for your color comfort level.	ColorCoach	CertainTeed CurbAppeal	ColorView	ColorView DIY	ColorView Pro
Novice You are not sure about colors and where to start.	X	X			
Intermediate You understand color and enjoy experimenting with color combinations but are not exactly sure which color direction you want to go.		X	X		
Expert You already know what colors you want to use, but would like to see how the products available in your color theme will look together on your home.				X	X